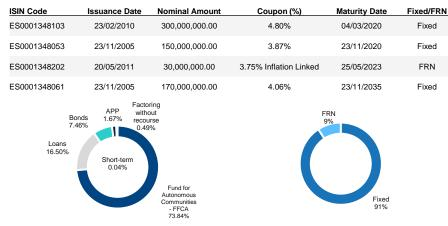
# **Balearic Islands- Economic Policy & Funding Programme**

### Debt composition and bonds outstanding



#### **Rating and Debt Ratios**

		CAIB					NATIONAL			
Debt Ratios	2015	2016	2017	2018	2019 Forecast	2015	2016	2017	2T 2018	
Debt-to-GDP (%)	30.4%	29.9%	29.4%	28.0%*	26.9%	24.40%	24.80%	24.80%	24.70%	
Debt per-capita (euros)	7,542	7,742	7,887	7,409*	7,515	5,690	5,983	6,208	6,319	
Average cost of debt (%)	2.22%	1.75%	1.50%	1.35%*	1.37%	3.12%	2.77%	2.55%	2.54%	
Rating <sup>1</sup>	BBB-	BBB	BBB	BBB+	-					

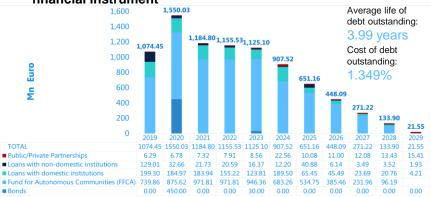
\*Note: figures for 2018 are provisional

<sup>1</sup>Positive Outlook.

#### **Indicative Termsheet**

Issuer:	Govern Illes Balears (Balearic Islands Government)
Issuer Ratings:	BBB+ (Pos) S&P
Joint Bookrunners:	BBVA (B&D)/ BANKIA / CaixaBank/ HSBC
Principal Amount:	EUR Xxx,xxx,xxx
Trade Date:	XX February 2019
Settlement Date:	XX February 2019
Maturity Date:	XX November 2028
Format	Senior Unsecured
Distribution	Reg S only, Dematerialised Book-entry form, no sales into Canada
Day Count Fraction:	Act/Act, ICMA
Day Convention	Unadjusted, Modified Following
Business Days:	TARGET 2
Redemption:	100.00%
Listing:	AIAF
Target Markets:	Professionals & eligible counterparties (MIFID II)
Denominations:	EUR 1,000 + EUR 1,000
Law:	Spanish law, no disclosure document, no negative pledge, no events of default, no tax gross up, Spanish public debt tax regime.

## Debt Maturity Profile (EUR mn) and breakdown by type of financial instrument



### Multi-Year Indebtedness Plan

The Autonomous Community of the Balearic Islands made the decision to gradually leave the State financing mechanisms (FFCA - Fund for Autonomous Communities) agreed by the Government in July 2018.

The Pluriannual Indebtedness Plan (PPE) of the Balearic Islands approved by the State contemplates financing in markets by 50% in 2019 and 2020 and 100% in 2021

Funding Programme Forecast (Mn €)	2019	2020	2021
Markets	517.00	751.24	1,197.48
Public Bond Transactions	300.00	500.00	750.00
Private Placements / Loans	217.00	251.24	447.48
Fund for Autonomous Communities (FFCA)	603.05	811.48	0.00
TOTAL	1,120.05	1,562.72	1,197.48

## Funding Programme 2019 - Estimated Funding Needs and Funding Strategy

#### Funding needs 2019:

http://www.caib.es/sites/financespublic/es

http://www.caib.es

Redemptions SEC	1,074.45 millions
Deficit 0.1% Regional GDP 2019	32.92 millions
Negative liquidation D.A.4 <sup>a</sup> Law 22/2009	12.68 millions
Funding Strategy 2019 Fund for Autonomous Communities- FECA:	603 millions
Markets	517 millions
Public Bond Transactions Private Placements / Loans	300-400 millions remainder
For more information:	

2019 Funding needs: €1,120Mn

GOVERN

ILLES BALEARS

# **Balearic Islands– Economic Policy & Funding Programme**

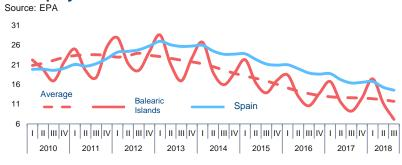


## Balearic Islands- Recent Developments in the region's economy

#### Labor Market: Unemployment

- Unemployment in Balearic Islands fell by 19.6% in the third quarter of 2018 compared to the previous year, according to the EPA. Since the second quarter of 2014 the unemployment rate of the Islands is below the State average (except for the 1st quarter of 2018). The rate for the 3rd quarter of 2018 was 7.2% in Balearic Islands, the lowest since the 3rd quarter of 2007

## **Unemployment Rate**



#### **Tourist Expenditure**

- Between January and November the expenditure made by international tourists (EGATUR) grows moderately and in 11 months reaches a figure of €14,367 M, 1.1% more than the same months of 2017.
- If you add the tourist spending of Spanish tourists, the total figure reaches €16,140M, the highest accumulated figure in the historical series, up to 1.6%.
- The average daily cost per tourist increases (8.2% in the accumulated from January to November 2018).

## Year on Year Foreign Touristic Expense Change

January-November. Source: EGATUR



#### Construction: A sector in takeoff

- The GVA of construction continues with high growth rates, close to 3.5 points
- The construction indicators show that the good progress of the sector continues in 2018, reaching an increase of 6.4% year-on-year in November and a reduction of unemployment registered in December of -6.6%.

## Macroeconomic Scenario: GDP Breakdown

#### Anual Change Gross Value Added

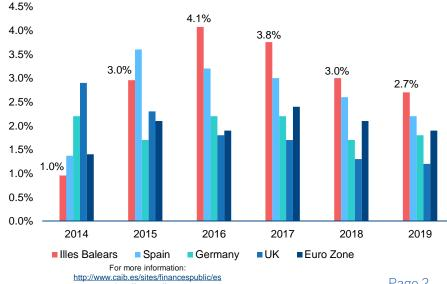
Source: DGOE

	2012	2013	2014	2015	2016	2017	2018*	2019*
Agriculture	-0.5%	1.0%	0.2%	0.0%	2.3%	1.7%	2.0%	2.0%
Industry	-0.8%	-1.1%	-1.0%	1.9%	2.6%	2.1%	1.5%	1.8%
Construction	-5.5%	-5.4%	-2.6%	2.9%	3.5%	3.6%	3.4%	2.9%
Services	0.6%	1.0%	1.4%	3.1%	4.3%	3.9%	3.0%	2.7%
Total Balearic Islands	0.0%	0.3%	1.0%	3.0%	4.1%	3.8%	3.0%	2.7%

- For 2019 the forecast is 2.7%, half a percentage point more than Spain and better than the forecasts of the main countries of the European Union

## **Growth forecasts**

Source: European Commision, Government Illes Balears



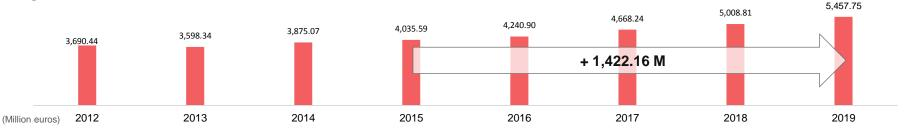
http://www.caib.es

# **Balearic Islands– Economic Policy & Funding Programme**

## GOVERN ILLES BALEARS

### **Balearic Islands– Budget and Strategical plan**

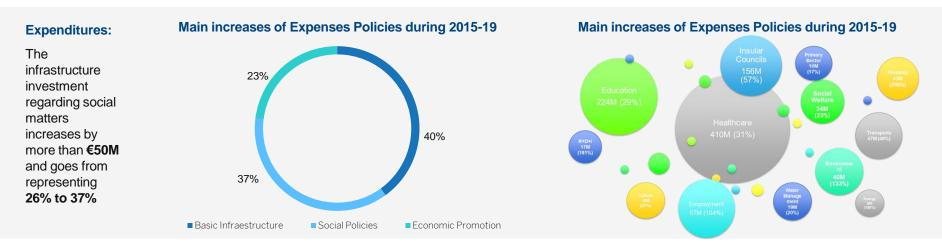
## **Budget Evolution**



### **Budget Stability and Financial Sustainability Plan**

	2018	2019	2020	2021		Compliance	Compliance	Compliance with	Compliance with	Economic-Financial
Budget Deficit	-0.40%	-0.10%	0.00%	0.00%	Region	with deficit target	with debt target	stability & debt targets	expenditure rule limit	Plan needed
Public Debt	29.10%	28.10%	27.00%	27.00%	Balearic Islands					
Expenses Ruling	2.40%	2.70%	2.80%	2.80%						

Source: Ministry of Finance and AIREF



#### Strategic guidelines of "Dictamen" H2030 (study on the economic, social and environmental perspective of the Balearic Islands with the horizon 2030)

- Make tourism activity in the Balearic Islands, a model of competitiveness and sustainability of international reference.
- Make the Balearic Islands an attractive region for the attraction of talent and for the deployment of new economic activities based on knowledge and competitive internationally.
- Make the Balearic Islands a model of social cohesion, quality of work, territorial balance and environmental sustainability

This presentation material has been prepared by the Government of the Balearic Islands and is updated on a regular basis, using only public and already published information. We reserve all rights. This document is for information purposes only. Nothing in this presentation material constitutes, or forms part of, any offer or invitation to underwrite, subscribe or otherwise acquire or dispose of Balearic Islands debt. It is provided for information purposes only and it is not intended to provide the basis for any credit or any other third party evaluation of that debt. While the the Government of the Balearic Islands applies its best efforts to include accurate information and the information herein is believed to be reliable, it makes no representation or warranty as to the accuracy or completeness of such information. Distribution of information contained in this presentation material may be forbidden or limited by legislation of some jurisdictions. ACCESS IS DENIED TO PERSONS TO WHOM THESE RESTRICTIONS IN SUCH JURISDICTIONS APPLY AND GRANTED ONLY TO JURISDICTIONS IN WHICH THE DISTRIBUTION OF THIS INFORMATION IS NOT LEGALLY LIMITED. The information contained on this website does not constitute an offer for sale in the United States of America. The securities described have not been, and will not be, registered under the US Securities Act of 1933, as amended, or with any securities regulatory authority of any state or other jurisdiction in the United States of America and may not be offered or sold, directly or indirectly, into the United States of America unless the securities are so registered or an exemption from the registration requirements is available. Each person is required to inform himself accordingly and to comply with applicable restrictions. The Government of the Balearic Islands is by no means liable for any such infringement. As a consequence of the previous information, you confirm that you are not a resident of the United States of America or of any jurisdiction in which the distribution of this information is legally limited and that you will not distribute any of the information and documents contained hereon to any person resident in the United States of America or in any jurisdiction in which the distribution of this information is legally limited. None of the information displayed or in connection with the presentation material is an offer of securities for sales in the United States of America.